
SPRAY EQUIPMENT & Technology



Rotary Atomiser



Flowmeter Turbine



Diaphragm Check Valve

- · Prevents leakage of chemical when atomiser is not operating
- · Opens when control valve is opened and pressure in boom increases
- · Installed on atomiser



MICR NAIR


Atomiser RPM Indicator


- · Measures speed of each atomiser (max 10 units)
- · Allows all atomisers to be adjusted to rotate at same speed
- · Magnetic transducer installed on each atomiser



MICR NAIR

Rotary Atomiser (CDA) **Droplet Formation**





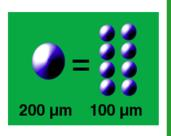
Comparison of Spray Droplets From standard nozzle From Micronair Atomiser MICR@NAIR

SPRAY EQUIPMENT & Technology

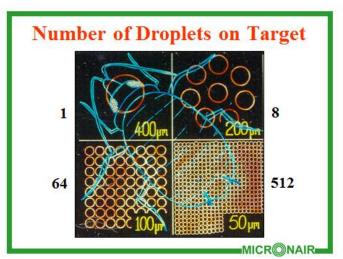


Droplet Size & Coverage

- Reducing droplet size increases the number of droplets
- Smaller droplets give more droplets/cm² than larger droplets
- Smaller droplets penetrate dense foliage better







Choice of Droplet Size

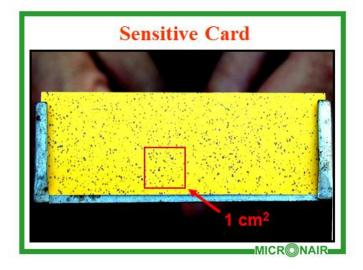
Droplets must be small enough to:

- · Give good coverage
- · Give effective penetration of foliage

But must be large enough to:

- Not evaporate significantly before reaching their target
- · Not drift out of the target area





Application Printer

- Prints data from application monitor
- Provides permanent record of each spray job
- Installed in cockpit of aircraft



MICR NAIR

Application Monitor

- Measures chemical flow rate with turbine in pipe to booms
- Displays flow and application data
- Measures atomiser RPM
- · Installed in cockpit



MICR NAIR